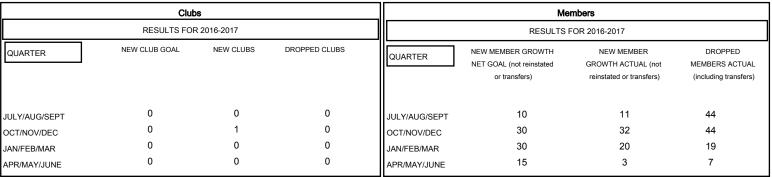


## MONTHLY MEMBERSHIP PROGRESS REPORT

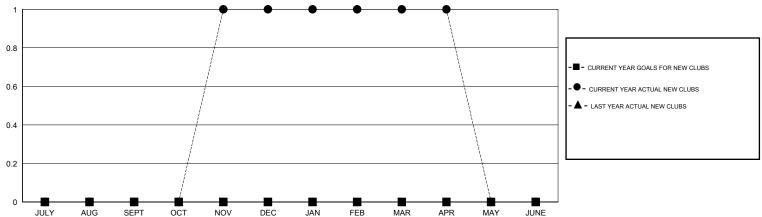
## District 14 E

Results as of: 4/30/2017

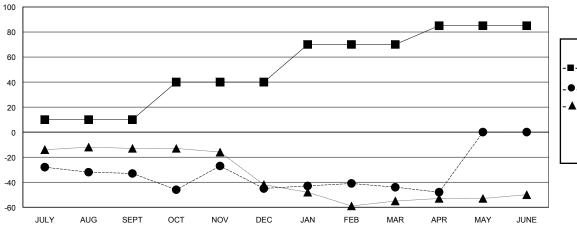




## GOALS AND ACTUAL NEW CLUBS CUMULATIVE



## GOALS AND ACTUAL MEMBERS CUMULATIVE



■-	NEW MEMBER GROWTH NET GOAL

NEW MEMBER GROWTH ACTUAL
LAST YEAR MEMBERSHIP ACTUAL

DROPPED CLUBS: 0	
DROPPED MEMBERS	
DECEASED	22
CLUB CANCELLED	0
OTHER	92
TOTAL	114

17 CLUBS OF 35 ADDED 1 OR MORE NEW MEMBERS	GENDER DISTRIBUTION		
	MALE	690 (70.34%)	
	FEMALE	291 (29.66%)	
CLICK HERE FOR CUMULATIVE	TOTAL FAMILY UNIT	MEMBERS	248
MEMBERSHIP DATA			122

DUES

FAMILY MEMBERS PAYING HALF

132